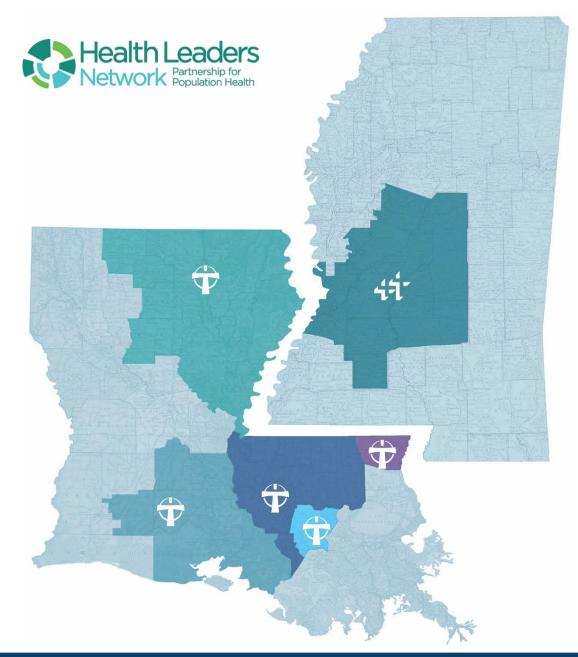
Changing the Healthcare Landscape in Louisiana

Terrie P. Sterling, MSN, MBA, RN, FACHE

Executive Vice President, Strategic Initiatives

Our Lady of the Lake Regional Medical Center | Baton Rouge, Louisiana July 24, 2019



FMOLHS' service area includes almost 50% of the population of Louisiana and parts of Mississippi with recent acquisition of St. Dominic



North Baton Rouge Clinic, Urgent Care Clinic, & ER 110 Primary Care Clinic Infusion Clinic **MISSISSIPPI RIVER** Oncology Clinic Expanded Ancillaries & Core Lab Administration Pediatric Clinic MidCity Clinic Primary Care Clinic Early Intervention Clinic Diabetic Foot & Wound Care Surgery Specialty Clinics Core Ancillaries & Retail Pharmacy 10 Our Lady of the Lake, Children's Hospital, MED, & MOB LSU Site for Inpatient, ICU, Dialysis LSU EMRP Primary Site **Surgical Facility** Medicine & Specialty Clinics GME Administration & MEB Outpatient Surgery & Endo Surgery & Specialty Clinics Dermatology Clinic Opthamology Clinic Dentistry **Expanded Ancillaries**

Community Health Needs Assessment

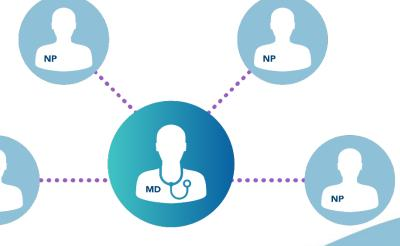
- HIV and other STDs
- Mental Health and Substance Abuse
- Obesity
- Overuse of Emergency Departments
- Barriers to Healthcare
- Cancer
- Diabetes
- Heart Disease and Stroke
- Negative Lifestyle/Behaviors
- Vulnerable Population



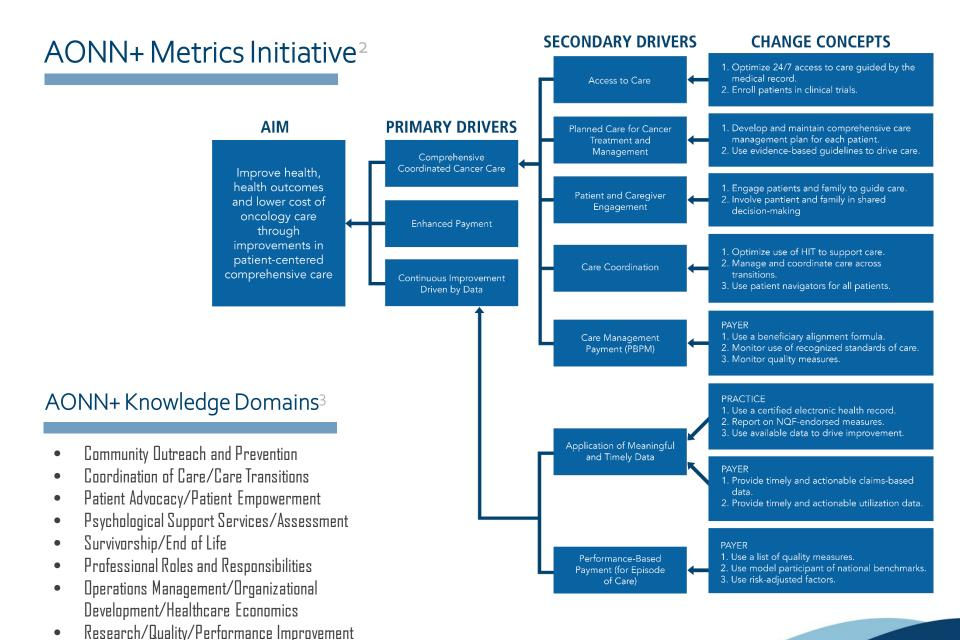
Cost Per Patient Day Decreases 58%

Base Year\$4,137Year One\$1,819Year Two\$1,690Able to leverage the existing operations and efficient systems without many new fixed costs.Year Three\$1,750

Care Coordination and Navigation









Registered Nurses working to top of license is essential to care redesign

UR/UM Care Coordination

RN Case Manager

- Care Coordination
- Screens for SDOH
- Supports transportation and home care needs
- Manages Transition

Chronic/Complex Disease Management

RN Navigator

- Community Outreach and Advocacy
- Treatment Compliance/Intervention/Education
- Self Management Optimization
- Psychosocial Support
- Patient Empowerment and Advocacy

Registered Nurses

Ambulatory Care

- Wellness and Prevention
- · Coaching and Counseling
- Adherence Monitoring
- Continuity of Care

Registered Nurses

Acute/Post Acute Care

- Person Centric
- Prevent Harm
- Engage and Educate
- Manage Barriers to Care and Discharge



Drivers¹





7



References

- Haas, S., PhD, RN, FAAN, Conway-Phillips, R., PhD, RN, Swan, B., PhD, CRNP, FAAN, De La Penta, L., MSN, RNC, C-EFM, Start, R., MSN, RN, NE-BC, & Brown, D. S., PhD, RN, CPHQ, FNAHQ, FAAN. (2019, May). Developing a Business Case for the Care Coordination and Transition Management Model: Need, Methods, and Measures. Nursing Economics, 37(3), 118-125.
- 2. Strusowski, T., RN, MS, Sein, E., RN, BSN, CBCN, & Johnston, D., MSN, BSN, RN, ONN-CG, CBCN. (2017, February). Academy of Oncology Nurse & Patient Navigators Announces Standardized Navigation Metrics. Retrieved from JONS-online.com
- 3. Strusowski, T., RN, & Johnston, D., MSN, RN, OCC-CG, OCN. (2018, June). AONN Evidence-Based Oncology Navigation Metrics
 Crosswalk with National Oncology Standards and Indicators. Journal of Oncology Navigation & Survivorship. Retrieved from JONS-online.com



Contact Information

Terrie P. Sterling, CEO Consulting Services <u>terrie@terriesterling.com</u>

