# The Diagnostic Pathway of Symptom-Detected Cancers

Elizabeth Sarma, PhD, MPH
Program Director

Health Systems and Interventions Research Branch
Healthcare Delivery Research Program

Division of Cancer Control and Population Sciences



#### Disclaimer

I have no conflicts to disclose.

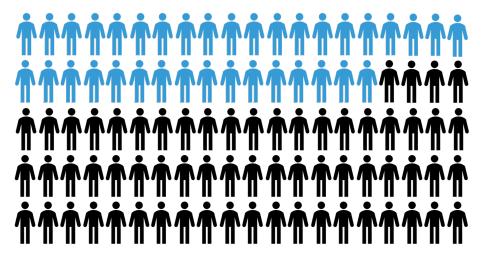
The work and ideas presented are my own and do not reflect official positions, policies, or endorsement of the National Cancer Institute or any other federal agency.

#### Most Cancers Are Not Screen Detected

1,898,160 estimated new cancer cases in 2021

Of these, 1/3 are potentially screen detectable\*

\*Including female breast, colorectal, lung, and cervical

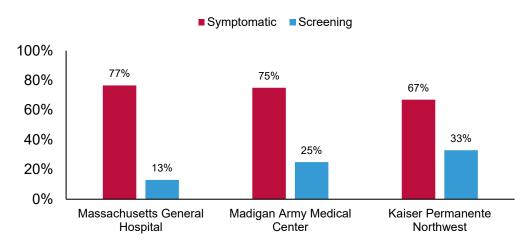


Leaving **2/3** of cancers to be detected via other pathways

# Most Cancers Are Detected After Symptomatic Presentation: US Evidence

 Empirical evidence, largely coming from single healthcare settings in the US, supports this conclusion

#### **Mode of Detection for Colorectal Cancer**



# Most Cancers Are Detected After Symptomatic Presentation: International Evidence



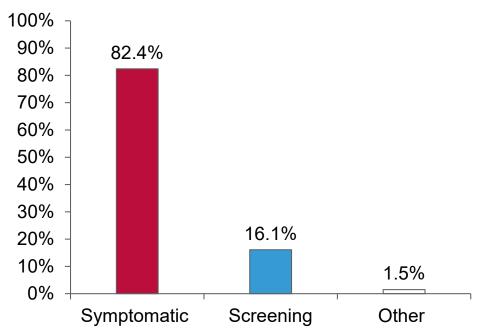


 Explores factors that may influence differences in cancer survival across 8 countries

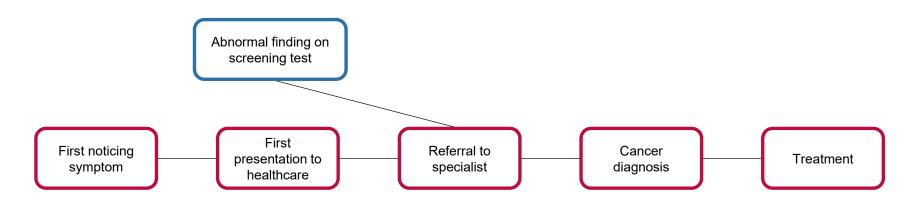
 Phase 1: described routes to cancer diagnosis for breast, colorectal, lung, and ovarian cancers

# Most Cancers Are Detected After Symptomatic Presentation: International Evidence (ICBP)

#### **Routes to Colorectal Cancer Diagnosis**



## Defining Early Diagnosis of Symptomatic Cancers

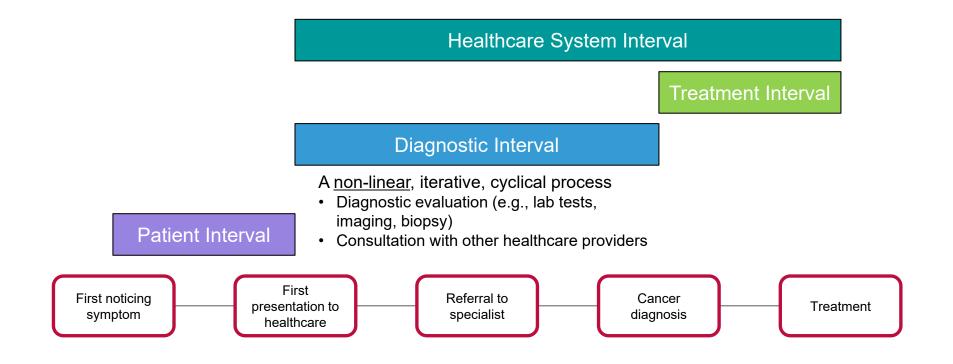


Focuses on identifying cancers at the earliest possible stage in patients with potential signs and symptoms of cancer and subsequently diagnosing and treating cancer without delay


# Benefits of Early Diagnosis of Symptomatic Cancers

- Reduced time to diagnosis in symptomatic cancers associated with better clinical outcomes (earlier stage diagnosis, improved survival)<sup>1</sup>
- Better patient-reported outcomes and care satisfaction<sup>2</sup>
- Lower treatment cost<sup>3</sup>
- Improved care quality (e.g., reducing diagnostic errors<sup>4</sup>)

## Pathway to Detecting and Diagnosing Symptomatic Cancers



### Challenges in the Patient Interval





Influenced by many factors (e.g., knowledge of cancer symptoms<sup>2</sup>, comorbidities<sup>3</sup>)



#### Barriers to healthcare access<sup>4</sup>


E.g., direct and indirect costs

#### Challenges in the Diagnostic Interval



Symptoms are common, but most patients do not have cancer

> Positive predictive value of postmenopausal bleeding for endometrial cancer is 9%1



Initial cancer suspicion influenced by education, knowledge, patient



Balance risks of missed diagnosis vs potentially unneeded evaluations

### Challenges in the Diagnostic Interval



Lack of tools for diagnostic evaluation, competent and appropriate specialists



Lack of effective communication and coordination among healthcare providers, and with patients

E.g., timely referrals, follow-up of positive test results

#### Conclusion and Suggestions for Future Research Directions

- Most cancers are likely detected after symptomatic presentation
  - Potential to achieve earlier-stage diagnoses and better outcomes for these cancers

- Need for <u>data to describe</u> pre-diagnostic care and <u>diagnostic pathways</u> in <u>US healthcare systems</u>
  - Who is being diagnosed with cancer? When, where, how, and by whom?
  - Nature and frequency of presenting symptoms that can be used for risk prediction?

Use to <u>guide intervention development</u> in early diagnosis



elizabeth.sarma@nih.gov